## FEED & GRAIN NON-BLEED PRINT SPECIFICATIONS

Ad disease	Inches
Ad sizes:	width x depth
2 page spread	
Non-bleed	15.25 x 10
Full page	
Non-bleed	7.375 x 10
2/3 page	
Non-bleed - vertical	4.5 x 10
1/2 page	
Horizontal	7.375 x 4.625
Island	4.5 x 7.5
Vertical	3.375 x 10
1/3 page	
Square	4.5 x 4.625
Vertical	2.125 x 10
1/4 page	
Vertical	3.375 x 4.625

For **BLEED** advertising specifications and illustrations, please see next page.

## SEND PRINT MATERIALS TO: Feed & Grain Production | ads@wattglobal.com PDF files preferred. Files may be emailed as long as they are less than 25 MB. Photos within ad must be at least 300 dpi.

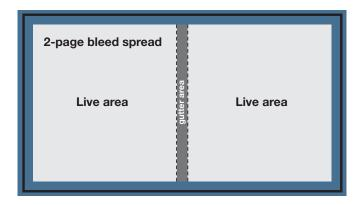
1/2 2-page spread Full page 2/3 island page 1/3 1/4 vertical square 1/2 1/3 vertical vertical 1/2 horizontal



## **FEED & GRAIN BLEED PRINT SPECIFICATIONS**


Ad sizes:	Inches width x depth
2 page spread	
Bleed	16 x 10.75
Full page	
Bleed	8.125 x 10.75
2/3 page	
Bleed - Vertical	5 x 10.75
1/2 page	
Bleed - Horizontal	8.125 x 5.25
Bleed - Island	5 x 8
Bleed - Vertical	3.875 x 10.75

**Bleed or Oversize:** No extra charge for bleed. Bleed not acceptable on less than 1/2 page.



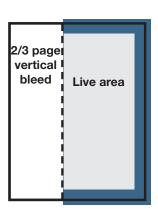
Please set up InDesign document as 15.75" x 10.5" with .125 bleed on all four sides.

- ☐ Black rule represents the document size 15.75" x 10.5"
- Represents the .125" bleed on all four sides
- All "live" matter must remain within the light gray area 15.25" x 10" to avoid trimming errors
- Avoid placing "live" matter within the half-inch gutter area



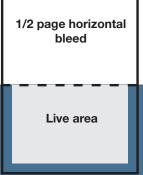
Please set up InDesign document as 7.875" x 10.5" with .125" bleed on all four sides.

- ☐ Black rule represents the document size 7.875" x 10.5"
- Represents the .125" bleed on all four sides.
- All "live" matter must remain within the light gray area
- 7.375" x 10" to avoid trimming errors



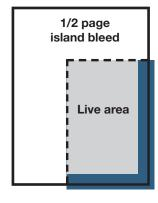
Please set up InDesign document as 4.875" x 10.5" with .125" bleed on top, bottom and right sides.

- ☐ Black and dotted rule represent the document size - 4.875" x 10.5"
- Represents the .125" bleed on top, bottom and right side.
- All "live" matter must remain within the light gray area
  - 4.625" x 10" to avoid trimming errors.



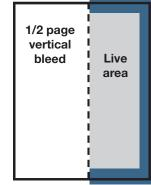
Please set up InDesign document as 7.875" x 5.125" with .125" bleed on left, right and bottom.

- ☐ Black and dotted rules represent the document size 7.875" x 5.125".
- Represents the .125" bleed on left, right and bottom.
- All "live" matter must remain within the yellow area - 7.375" x 4.875" to avoid trimming errors.



Please set up InDesign document as 4.875" x 7.875" with .125" bleed on right and bottom.

- ☐ Black and dotted rules represent the document size - 4.875" x 7.875"
- Represents the .125" bleed on right and bottom.
- All "live" matter must remain within the dark blue area - 4.625" x 7.625" to avoid trimming errors.



Please set up InDesign document as 3.75" x 10.5" with .125" bleed on right, top and bottom.

- ☐ Black and dotted rules represent the document size - 3.75" x 10.5"
- Represents the .125" bleed on right, top and bottom.
- All "live" matter must remain within the light gray area
   3.5" x 10" to avoid trimming errors.

